

2014 August

WALGA & CUA FRN 2012 SUPPLIER

WA OWNED AND OPERATED FOR OVER 20 YEARS



Library & Commercial Furniture





Eclipse Library Furniture

SMART BUYS

MOBILE DOUBLE SIDED SHELVING




- 1 x Slatwall Bay End
- 1 x Plain Bay End
- 1500H Posts
- 2 x 300D Flat Shelves
- 4 x 250D Flat Shelves
- 2 x Display Shelves
- **NEW!** EZ Roll low profile twin castors
- Off White or Grey shelving
- Standard Slatwall Bay End colours: Red, Beech or Graphite
- Standard Plain Bay End colours: Red, Beech or Graphite

SINGLE SIDED SHELVING



- 1 x Slatwall Bay End
- 1 x Plain Bay End
- 1200H Posts
- 300D Browser Bin
- 250D Flat Shelf
- Display Shelf
- Off White or Grey Shelving

OVERLAY BAY END PANEL




Overlay panels available in Red or Blue

Plain panels available in Graphite, Beech, Off White & Red.

- 1 x 715W Plain Bay End
- 1 x Slatted Overlay Panel
- Choose from our selection of standard Bay End heights & colours



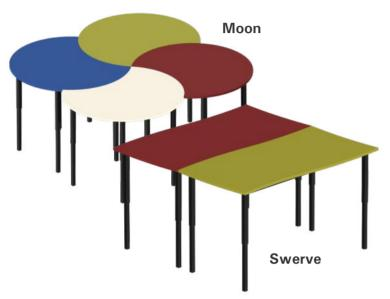
- Standard Slatwall Bay End colours: Red, Beech or Graphite
- Standard Plain Bay End colours: Red, Beech or Graphite





ESSENTIAL BUYS

SWERVE AND MOON DESK



- Versatile, many configurations possible
- 8 adjustable height positions
- Heavy duty welded steel frames
- Nylon feet glides
- Allen key adjustable
- Rugged black powder coat frame

BOOK TROLLEY



- 2 sizes available
- Shelves can be any combination of flat or sloping
- Heavy duty twin wheel castors

TABLET CHAIR

- Swivel / Chrome Disc Base
- Designed for Student Study Area
- 420H x 680W x 400D
- Available in Blue, Green and Red



STAR CHAIR

- Chrome Feet
- Perfect for Child or Young Adult Areas
- 940H x 1200W x 920D
- Available in Blue, Green and Red Vinyl

Scan to download Soft Furnishings brochure









Rumba Chair



WHILE STOCKS LAST

*All prices in this brochure include GST

Tel: 08 9466 055 | Email: sales@eclipseoffice.com.au